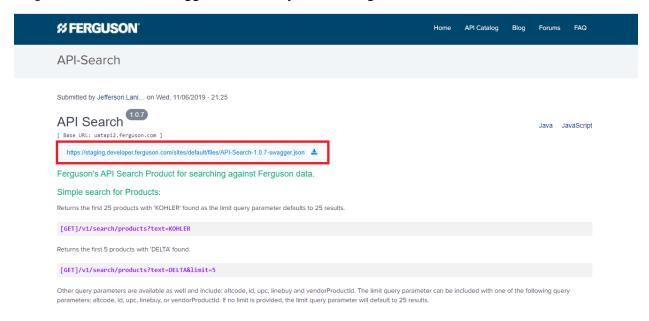
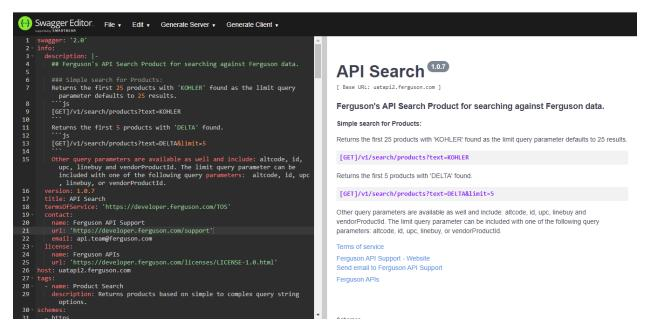
Generate Client SDK

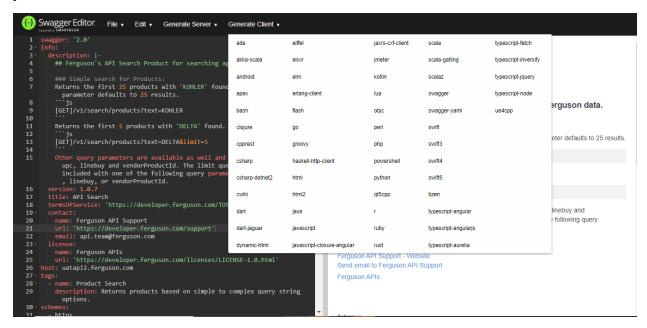
Step 1: Download the swagger of the API you want to generate the client SDK for.



Step 2: Navigate to https://editor.swagger.io/ and paste the downloaded swagger into the editor.



Step 3: Click *Generate Client* and choose the desired language. A zip file will be downloaded to your machine.



Step 4: Unzip the file. Access the README for information on how to utilize the SDK.

Name	Туре	Compressed size	Password Size
.swagger-codegen	File folder		
docs	File folder		
src src	File folder		
test	File folder		
swagger-codegen-ignore	SWAGGER-CODEGEN-IG	1 KB	No
🔐 .travis	YML File	1 KB	No
git_push	Shell Script	1 KB	No
mocha.opts	OPTS File	1 KB	No
🔐 package	JSON File	1 KB	No
README.md	MD File	3 KB	No